Maximize your time at Medtrade Expo+ Conference



Update your Profile

Make the best first impression with a profile picture and powerful headline.

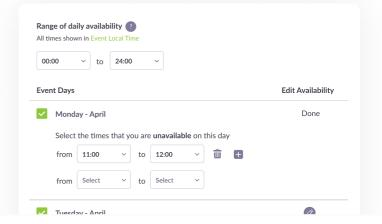
Edit Profile

Manage My Availability

Account Settings

Manage your Availability

Prevent unnecessary rescheduling and meeting conflicts.

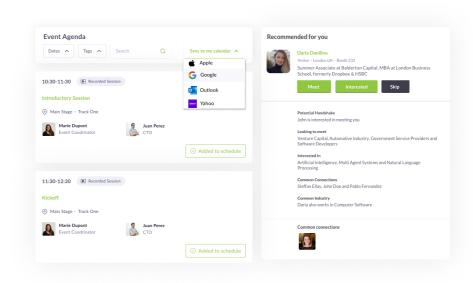


Build your Event Experience

- Expand your network by reviewing your Al-powered recommendations and exploring profile lists. Connect by sending meeting invites or showing interest in profiles.
- Explore the agenda to further customize your event experience

PRO TIP

Subscribe to your calendar to add confirmed meetings and bookmarked sessions to your calendar







The event Mobile App



Discover Medtrade Expo+Conference

Your central hub for Medtrade Expo+Conference. Access essential information and personalized content.



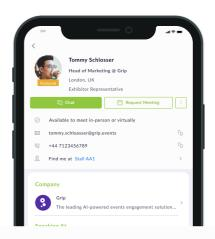
Follow your schedule

Keep track of your day. Note: Adding sessions to your schedule doesn't reserve seats—arrive early!



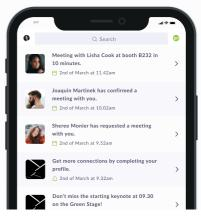
Chat with connections

Ensure you've made a connection or confirmed a meeting to initiate chats.



Get notified

Never miss an update or opportunity! Turn on your notifications to be reminded of meetings and to receive event updates.





We've carefully crafted this guide to help you harness the full potential of our event mobile app during Medtrade Expo+Conference. Scan the QR code or <u>click here</u> for more in-depth resources.

What to do after Medtrade Expo+Conference

Personal Exports

Download your connections and accepted meetings for a seamless transition back to your day-to-day.

