# Maximize your time at Medtrade 2025



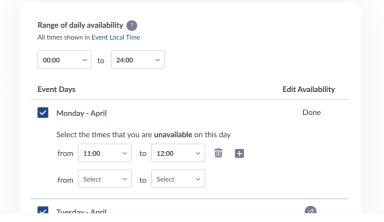
Update your profile

Make the best first impression with a profile picture and powerful headline.

## Edit Profile Manage My Availability Account Settings

### 2 Manage your availability

Prevent unnecessary rescheduling and meeting conflicts.

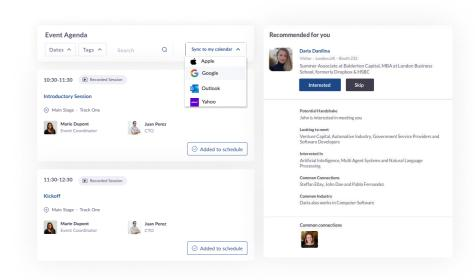


- Build your event experience
  - Expand your network by reviewing your Al-powered recommendations and exploring profile lists. Connect by sending meeting invites or showing interest in profiles.
  - Explore the agenda to further customize your event experience

### PRO TIP

MACDE

Subscribe to your calendar to add confirmed meetings and bookmarked sessions to your calendar







# The Medtrade 2025 Mobile App



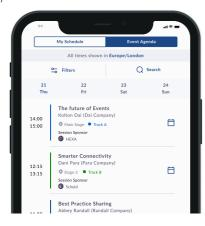
### 1 Discover Medtrade 2025

Your central hub for Medtrade 2025. Access essential information and personalized content.



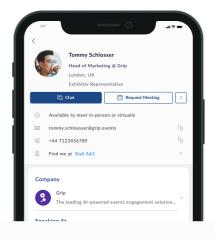
### Follow your schedule

Keep track of your day. Note: Adding sessions to your schedule doesn't reserve seats—arrive early!



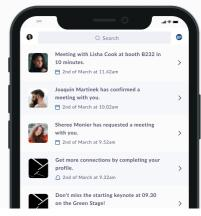
### 2 Chat with connections

Ensure you've made a connection or confirmed a meeting to initiate chats.



### 4 Get notified

Never miss an update or opportunity! Turn on your notifications to be reminded of meetings and to receive event updates.







### What to do after Medtrade 2025

### **Personal Exports**

Download your connections and accepted meetings for a seamless transition back to your day-to-day.

